Tuberculosis profile

| High MDR-TB burden

Population 2013	3.5 million
-----------------	-------------

		Rate
Estimates of TB burden * 2013	Number (thousands)	(per 100 000 population)
Mortality (excludes HIV+TB)	0.48 (0.45–0.5)	14 (13–14)
Mortality (HIV+TB only)	0.081 (0.063-0.1)	2.3 (1.8–2.9)
Prevalence (includes HIV+TB)	7.9 (4–13)	226 (113–375)
Incidence (includes HIV+TB)	5.5 (5–6.3)	159 (142–180)
Incidence (HIV+TB only)	0.34 (0.3-0.4)	9.8 (8.5–11)
Case detection, all forms (%)	81 (71–91)	

Estimates of MDR-TB burden * 2013	New	Retreatment
% of TB cases with MDR-TB	24 (21–26)	62 (59–65)
MDR-TB cases among notified pulmonary TB cases	770 (700–850)	880 (840–930)

TB case notifications 2013	New **	Relapse
Pulmonary, bacteriologically confirmed	1 865	542
Pulmonary, clinically diagnosed	1 403	309
Extrapulmonary	336	30

Total new and relapse	4 485
Previously treated, excluding relapses	566
Total cases notified	5 051

Among 4 485 new and relapse cases:

134 (3%) cases aged under 15 years; male:female ratio: 2.6

Reported cases of RR-/MDR-TB 2013	New	Retreatment	Total **
Cases tested for RR-/MDR-TB	1 610 (86%)	996 (69%)	2 620
Laboratory-confirmed RR-/MDR-TB cases			1 054
Patients started on MDR-TB treatment			931

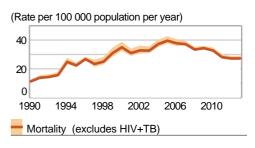
TB/HIV 2013	Number	(%)
TB patients with known HIV status	4 085	(81)
HIV-positive TB patients	250	(6)
HIV-positive TB patients on co-trimoxazole preventive therapy (CPT)		
HIV-positive TB patients on antiretroviral therapy (ART)	165	(66)
HIV-positive people screened for TB	3 332	
HIV-positive people provided with IPT		

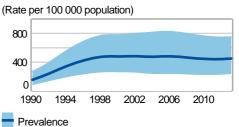
Treatment success rate	(%)
New and relapse cases registered in 2012	76
Previously treated cases, excluding relapse, registered in 2012	39
HIV-positive TB cases, all types, registered in 2012	47
RR-/MDR-TB cases started on second-line treatment in 2011	54
XDR-TB cases started on second-line treatment in 2011	

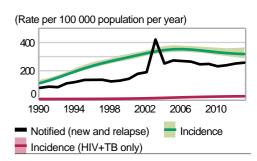
Laboratories 2013	
Smear (per 100 000 population)	1.6
Culture (per 5 million population)	5.7
Drug susceptibility testing (per 5 million population)	5.7
Sites performing Xpert MTB/RIF	28
Is second-line drug susceptibility testing available?	Yes, in country

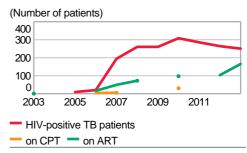
Financing TB control 2014	
National TB programme budget (US\$ millions)	33
% Funded domestically	12%
% Funded internationally	21%
% Unfunded	67%

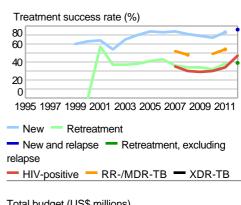
^{*} Ranges represent uncertainty intervals

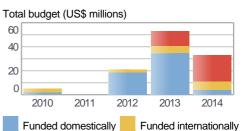














^{**} Includes cases with unknown previous TB treatment history

The HIV epidemic in the R. Moldova

1. *Total population of the Republic of Moldova* – both, right and left, banks of the River Nistru (as of 01.01.2014) - 4.073.890 pers.

2. *HIV*

a. The HIV incidence in the last 5 years (2010-2014)¹

2010 -17,2 cases

2011-17,2 cases

2012-18,50 cases

2013-17,30 cases

2014-20,45 cases. For the year of 2014 the data is calculated based on the number of HIV cases presented by the Hospital of Dermatology and Communicable diseases and confirmed by the laboratory.

b. HIV prevalence by sex and risk groups (MSM, SW, IDU, general population)

The spread of the HIV infection by risk group (MSM, SW, IDU), based on the data of epidemiologic surveillance of generation II, within 2012-2013²

	IDUs by region	Chișinău	8,5 %
		Bălti	41,8 %
The spread of HIV		Tiraspol	23,9 %
infection among risk			
groups	SWs by region	Chişinău	11,6 %
		Bălti	21,5 %
	MSM by region	Chișinău	5,4 %
		Bălti	8,2 %

The HIV incidence by sex (at 100.000 population)³

2010: men - 17,2, women - 17,3

2011: men –18,9, women -16,4

2012: men -19,2, women -18,0

2013: men - 19,5, women - 15,3

2014: men - 22,57, women - 17,82. For the year of 2014, the incidence was calculated based on the number of people at 01.01.2014.

¹ Data provided by the National Center for Public Health

² Data provided by the National Center for Public Health

³ Data provided by the National Center for Public Health

- c. *The number of HIV infected persons* as of January 1st, 2015 9390.
- d. *Ongoing projects*. At the end of 2014 the following projects were under implementation:
 - 5 projects supporting the IDUs population, covering 24 localities
 - 2 projects for IDUs among detainees, covering 16 penitentiaries including the Transnistrian region
 - 3 projects focused on methadone substitution therapy, one of which is implemented in 11 penitentiaries
 - 3 projects for SWs
 - 1 HIV prevention project for MSM.